







# Our proven transmitter family systematically developed further

Flow measurement systems by NIVUS stand for innovation, reliability and highest accuracy.

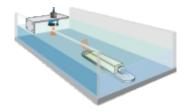
NivuFlow 750 is a fixed transmitter for continuous flow measurement, flow control as well as for storage of measurement values recorded in slight to heavily polluted media featuring various consistencies.

It is designed for use in open channels, closed and part filled pipes with various shapes and dimensions. The transmitter can handle up to 3 measurement spots and up to 9 flow sensors.



















# Flow measurement systems at the highest technical level

- Very high measurement accuracy
- Suitable even for very difficult applications
- Up to 3 measurement spots and up to 9 flow sensors (M9 version)
- Real-time measurement of real flow velocity profiles
- Intuitive, modern operating concept for quick and easy initial start-up
- Integrated numeric flow models
- Measurement in channels, part filled and full pipes as well as flumes
- Weatherproof version for outdoor use
- Ex approval Zone 1

- High-resolution graphic daylight display
- Extensive diagnostic functions for reliable initial start-up and quick maintenance
- Compact construction for narrow switching cabinets
- Quick wiring thanks to easily accessible connection points
- Universal, standardised interfaces for easy integration
- Online connection/data transmission and remote maintenance via Internet
- MCERTS certified



### **Typical Applications**

WWTPs, channel networks, discharge constructions, industrial wastewater networks, measurement places for billing, intakes, drainage lines, return sludge lines, recirculation lines and many more



### The right sensor for each application


The complete flow measurement system consists of the NivuFlow 750 transmitter and the appropriate sensors.

For flow velocity measurement starting at flow levels as low as 3 cm up to several meters in pipes, flumes and channels of various shapes and dimensions there is a wide selection of sensors available: flow velocity sensors with and without integrated flow level measurement as well as air-ultrasonic flow level sensors.

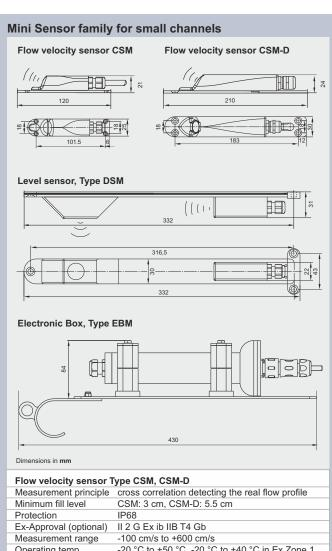
### Your benefits

- Absolutely zero point stable and drift-free sensors
- Low installation expenses through perfectly matched mounting accessories
- Installation under process conditions
- Various sensor constructions guarantee the best solution for each application
- Digital signal transmission for errorfree connections over long distances
- Ex approval Zone 1

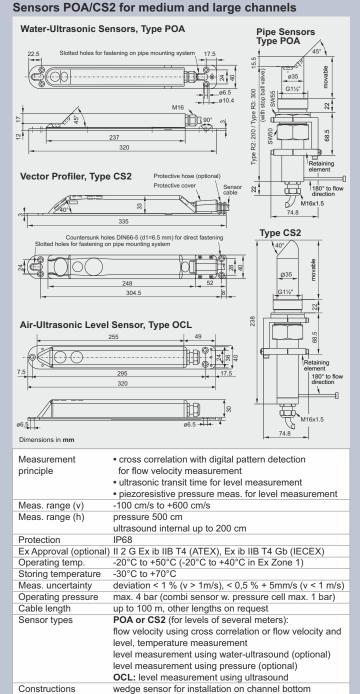








| Flow velocity sensor Type CSM, CSM-D                          |                                                   |
|---------------------------------------------------------------|---------------------------------------------------|
| Measurement principle                                         | cross correlation detecting the real flow profile |
| Minimum fill level                                            | CSM: 3 cm, CSM-D: 5.5 cm                          |
| Protection                                                    | IP68                                              |
| Ex-Approval (optional)                                        | II 2 G Ex ib IIB T4 Gb                            |
| Measurement range                                             | -100 cm/s to +600 cm/s                            |
| Operating temp.                                               | -20 °C to +50 °C, -20 °C to +40 °C in Ex Zone 1   |
| Operating pressure                                            | CSM: max. 4 bar, CSM-D: max. 1 bar                |
| Number of scan layers                                         | max. 16                                           |
| Meas. uncertainty                                             | < 1 % of measurement value (v >1 m/s)             |
| (per scan layer)                                              | < 0.5 % of measurement value +5 mm/s (v <1 m/s)   |
| Zero point drift                                              | absolutely stable zero point                      |
| CSM-D: level measurement - pressure                           |                                                   |
| Measurement range                                             | 0 to 500 cm                                       |
| Zero point drift                                              | max. 0.75% of final value                         |
| Meas. uncertainty                                             | < 0.5 % of final value                            |
| Level sensor, Type DSM                                        |                                                   |
| Measurement principle                                         | transit time using air-ultrasound                 |
| Protection                                                    | IP68                                              |
| Ex-approval (optional)                                        | II 2 G Ex ib IIB T4 Gb                            |
| Measurement range                                             | 0 to 200 cm                                       |
| Meas. uncertainty                                             | < ±5 mm                                           |
| Dead zone                                                     | (starting at mounting plate) 4 cm                 |
| Electronic Box, Type EBM for connection to NIVUS transmitters |                                                   |
| Protection                                                    | IP68                                              |
| Ex-approval (optional)                                        | II 2 G Ex ib IIB T4 Gb                            |



You can find the complete specifications in the instruction manual or on www.nivus.com

pipe sensor for installation in pipes

or sidewall





### Nivu Flow 750 - Universal transmitter

The intuitive one-hand operation and the bright high-resolution colour display allow quick, easy and cost-efficient commissioning on site. Additional input devices or software are not required.

The latest integrated numeric discharge models enable more accurate, more stable and more reliable determination of flow rates even under very difficult measurement conditions.

The 3D flow profile is calculated in real time and is reproducibly and verifiably indicated on the transmitter display.

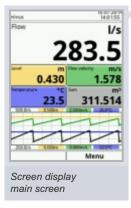
Factors influencing the calculation results such as channel shapes, discharge behaviour and wall roughness are considered during flow calculation.

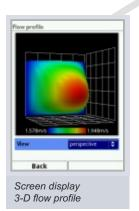
In addition to the compact DIN rail version there is a weatherproof field unit available featuring appropriate connection space for outdoor installation











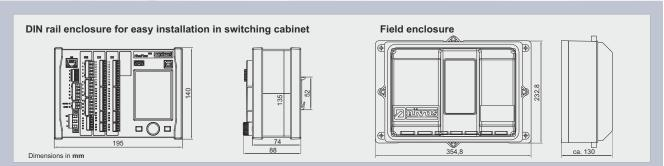








### **Technical Information NivuFlow 750**




| Power supply          | 85 to 240 V AC, +10 % /-15 %, 47 to 63 Hz or 9-36 V DC                                                  |
|-----------------------|---------------------------------------------------------------------------------------------------------|
| Power consumption     | typical 14 VA                                                                                           |
| Enclosure             | Aluminium, plastic (installation in switching cabinet), plastic (field enclosure)                       |
| Protection            | IP 20 (installation in switching cabinet), IP 68 (field enclosure)                                      |
| Operating temperature | -20°C to +70°C                                                                                          |
| Storage temperature   | -30°C to +75°C                                                                                          |
| Max. humidity         | 80%, non-condensing                                                                                     |
| Display               | 240 x 360 pixel, 65536 colours                                                                          |
| Operation             | rotary pushbutton, 2 function keys, menus in German, English, French, Swedish and other languages       |
| Connection            | plug with cage clamp terminals                                                                          |
| Inputs                | up to 7 x 4 - 20 mA, up to 4 x RS 485 for connection of up to 9 flow velocity sensors (via multiplexer) |
| Outputs               | up to 4 x 0/4 – 20 mA, up to 5 x relays (SPDT)                                                          |
| Controller            | 3-step controller, quick close control, adjustable valve position in case of error                      |
| Data memory           | 1.0 GB internal memory, readout on faceplate via USB stick                                              |
| Communication         | Modbus, HART                                                                                            |

You can find the complete specifications in the instruction manual or on www.nivus.com  $\,$ 



NivuFlow is available as unit for installation in control cabinet or with a robust field enclosure





### Level measurement (h)

Accurate flow measurements require precise and reliable level detection under all hydraulic conditions. The development of a level measurement system with multiple redundancy is a result of our many years of experience. Combining hydrostatic measurement, water-ultrasound and airultrasound provides solutions for all measurement tasks.

External 4- 20 mA level sensors such as "i-Series" sensors or NivuBar Plus can be connected additionally.



### Your benefits

- Highest measurement accuracy
- Stable readings
- No calibration required
- Determination and indication of flow profiles

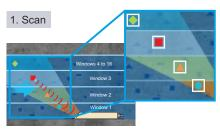
### Flow velocity measurement (v) using cross correlation

The measurement method used for flow velocity determination is based on the principle of ultrasonic reflection.

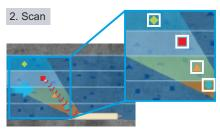
One of the most modern and most efficient measurement methods for flow velocity detection is the NIVUS cross correlation method.

Existing reflectors within the medium (particles, minerals or gas bubbles) are scanned using an ultrasonic impulse with a defined angle.

The resulting echoes are saved subsequently as images or echo patterns.



A few milliseconds later a second scan follows. The resulting echo patterns are saved as well.



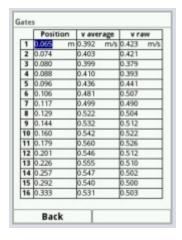
By correlating/comparing the saved signals, the positions of unambiguously identifiable reflectors can be identified. The reflectors can be identified at varying positions within the images since they have moved with the medium.

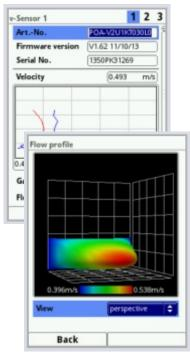


Overlay of image patterns

Considering the beam angle it is possible to directly compute the particle velocity and hence the medium flow velocity from the temporal shift of the reflectors.

This allows to obtain highly accurate readings without the need to perform additional calibration measurements.





The NivuFlow 750 uses up to 9 x 16 gates for flow measurement.

A flow profile can be directly indicated on the display.





### On site from anywhere

- Integrated data logger for high data security
- Saved data can be recalled at any time
- Online operation and online setting of parameters (remote control)
- Quick and comprehensive remote diagnostics of entire measurement sites

## **Latest Technologies**


Based on the latest hydraulic models, the NIVUS-COSP system computes a dense measurement network covering the entire flow cross section from the individual measurement spots.

The NivuFlow 750 provides options for remote maintenance, remote diagnostics and the flexible integration into process conducting systems and telecontrol networks.

- Scientifically tested, channelspecific mathematical real-time flow models
- Calculation of flow velocity distributions in proximity to walls and horizontal velocity profiles
- Velocity integration covering the entire cross section
- Ideal to investigate average flow velocities in flumes with hydraulic disturbances

### **EX Separation Module iXT / Multiplexer MPX**

The Ex separation module iXT is a Multiplexer used for sensor connection in Ex zone 1. The Multiplexer Type MPX allows the electronic combination of up to 3 flow velocity sensors and 3 level sensors on site.

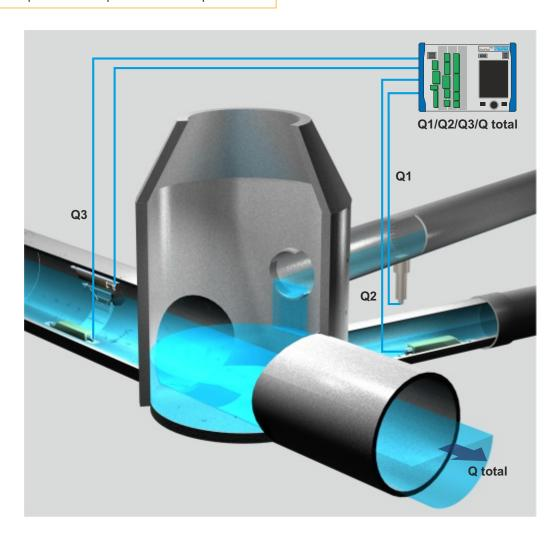




### Perfect solutions even under diffcult conditions

### Your benefits

- Accurate and reliable measurement results
- Perfectly dimensioned measurement systems
- Saves costs thanks to quick and easy installation and commissioning procedures
- Low personnel expenses through integrated systems
- One competent contact person for all components









### **NIVUS GmbH**

Im Taele 2 75031 Eppingen, Germany Phone: +49 (0)7262 9191-0 Fax: +49 (0)7262 9191-999 info@nivus.com www.nivus.com

### **NIVUS AG**

Burgstrasse 28 8750 Glarus, Switzerland Phone: +41 (0)55 6452066 Fax: +41 (0)55 6452014 swiss@nivus.com www.nivus.com

### **NIVUS Austria**

Mühlbergstraße 33B 3382 Loosdorf, Austria Phone: +43 (0)2754 567 63 21 Fax: +43 (0)2754 567 63 20 austria@nivus.com www.nivus.com

### NIVUS Sp. z o.o.

NIVUS Sp. 2 0.0. ul. Hutnicza 3 / B-18 81-212 Gdynia, Poland Phone: +48 (0)58 7602015 Fax: +48 (0)58 7602014 poland@nivus.com www.nivus.pl

### **NIVUS France**

14, rue de la Paix 67770 Sessenheim, France Phone: +33 (0)3 88071696 Fax: +33 (0)3 88071697 france@nivus.com www.nivus.fr

### NIVUS Ltd.

Head office UK: Wedgewood Rugby Road Weston under Wetherley Royal Leamington Spa CV33 9BW, Warwickshire, UK Phone: +44(0)7834658512 david.miles@nivus.com Sales office: Southampton, Hampshire, SO30 2RD Phone: +44(0)770375 3411 andy.kenworthy@nivus.com www.nivus.com

## NIVUS Middle East (FZE) Building Q 1-1, ap. 055

P.O. Box: 9217 Sharjah Airport International Free Zone Phone: +971 6 55 78 224 Fax: +971 6 55 78 225 middle-east@nivus.com www.nivus.com

NIVUS Korea Co. Ltd. #2502, M Dong, Technopark IT Center 32 Song-do-gwa-hak-ro, Yeon-su-gu, INCHEON, Korea 21984 Phone: +82 32 209 8588 Fax: +82 32 209 8590 korea@nivus.com www.nivus.com

NIVUS Vietnam 21 Pho Duc Chinh, Ba Dinh, Hanoi, Vietnam Phone: +84 12 0446 7724 vietnam@nivus.com www.nivus.com

### **Nivus Chile**

Viña Cordillera Oriente 4565 Puente Alto, Santiago, Chile Phone: +562 2266 8119 chile@nivus.com www.nivus.com